





16020 Linden Ave North, Shoreline, WA 98133, USA

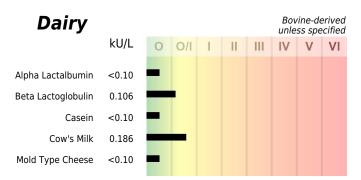
Provider: Sample Report

Patient: Accession #: Collected:

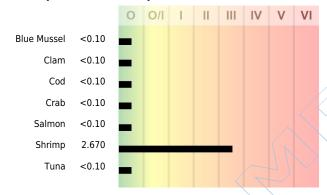
Sex: Age: Received: Sample Type: Serum Date of Birth: Completed:

lgE |

CLIA #: 50D0965661 COLA accredited



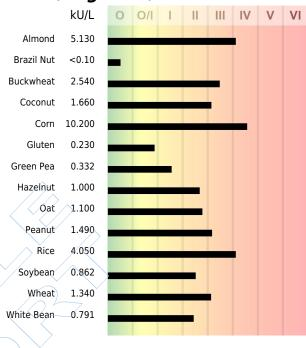
Fish/Crustacea/Mollusk



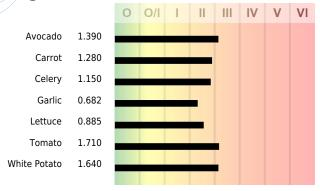
Fruits



Grains/Legumes/Nuts



Vegetables

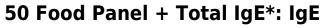


© US BioTek Laboratories

Reaction Class

Director: Jillian Harrington, PhD, HCLD (ABB)

0 O/I 1.30-3.89 High 0.10-0.24 Very Low 0.25-0.39 3.90-14.99 Very High 15-24.99 Very High <0.10
Absent or Not Detectable 0.40-1.29 Very High



Complete Report



Provider: Sample Report

Patient: Accession #: Collected: Sex: Age: Received: Sample Type: Serum
Date of Birth:
Completed:

IgE ____

CLIA #: 50D0965661 COLA accredited

Egg/Meat/Poultry



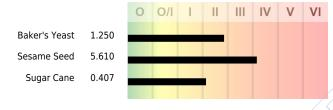
Total IgE*: 405 IU/mL

Reference Range:

≥10 years: ≤87.0 IU/mL

<10 years: Not available

Miscellaneous





Reaction Class

Director: Jillian Harrington, PhD, HCLD (ABB)

<0.10
Absent or Not Detectable

O/I 0.10-0.24 Very Low 0.25-0.39

0.40-1.29

1.30-3.89 High 3.90-14.99 Very High

V 15-24.99 Very High VI ≥25 Very High